MaxSalus

Turn space into value





Modularity Dynamic Ergonomic High Standards Clean Design

Pegasus Medical is the partner of leading healthcare organizations and hospitals on 5 continents.

our clients recommend our products and solutions as we greatly simplify the management of healthcare materials with flexible and scalable solutions. We provide significant cost savings and stand back up our methodology with unrivaled expertise and support.



Innovation

We are constantly researching in this field and developing new products and solutions



Quality

and ensuring the highest quality of the materials we use in our products



Cost-effective

While fully connecting with market prices to create a product accessible to everyone

SALUS Product lineup

Salus cart

Aluminum Storage Modules ISO6040 Transport Carts



TopSalus

Shelving System



MaxSalus

Anti-microbial Storage Shelving System



TopSalus +

Storage System Aluminum Shelves Integrated with Storage Modules ISO6040



MaxSalus +

Anti-microbial Storage System Aluminum Shelves Integrated with Storage Modules ISO6040



Each product group is available in a variety of sizes and configurations

Turn space into value

With MaxSalus - Antimicrobial storage shelving system







Antimicrobial

supplement

Salus Strengths



	MaxSalus Stationary	MaxSalus Mobile	TopSalus Stationary	TopSalus Mobile
Corrosion protection	~	✓		
Cleanability	~	✓	~	
Competitive price	~	~	✓	✓
Antimicrobial supplement	NSF	NSE	NSF	NSF
Temperature range	-22°F (-30°C) +194°F (+90°C)	-22°F (-30°C) +194°F (+90°C)	-22°F (-30°C) +194°F (+90°C)	-22°F (-30°C) +194°F (+90°C)
Unit capacity	2200 lbs. [1000Kg]	550 lbs. [250Kg]	2200 lbs. [1000Kg]	550 lbs. [250Kg]

Durable aluminum structure



Lightweight



Easy to clean



Fast, easy assembly



Up to 550 lb (250 kg) per shelf, equally spread.
(Stationary column Only)



Will Not Rust




Extremely Durable

Does not rust! & Easy to clean

MaxSalus Shelves

The shelves series with antimicrobial supplement, easy to adjust, made of polymer and aluminum.





TopSalus Shelves

Our standard polymer and aluminum shelves are Lightweight and Easy to clean.



A RELIABLE CHOICE

Medical storage requirements are extensive and constantly increasing, repeated inspection visits are costly; therefore, it is good to avoid them.





Due to the cleaning and disinfection needs required in hospitals, coated metal will rust over time when cleaning and disinfecting the product with a damp wipe or rinsing, whereas aluminum and plastic are not likely to rust.

MaxSalus STEP BY STEP

STEP 1 - SIDE FRAMES

FRAME HEIGHTS (H)



North American market:

Stock for the North American market are available in three heights

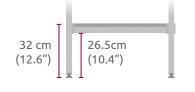


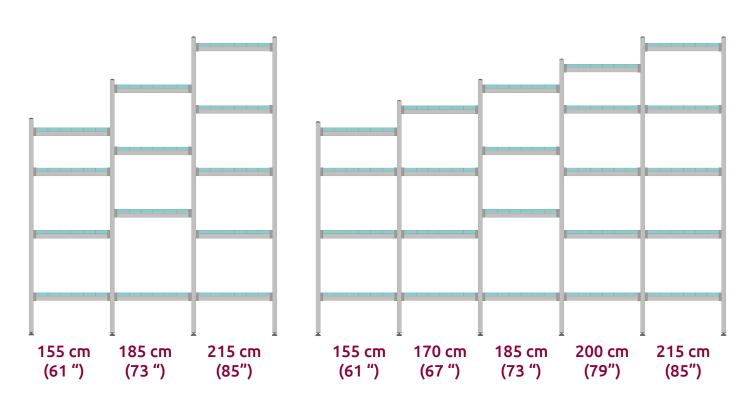
European market:

Stock for the European market are available in five heights



32 cm (12.6") to leave an easily accessible cleaning space of 26.5cm (10.4")



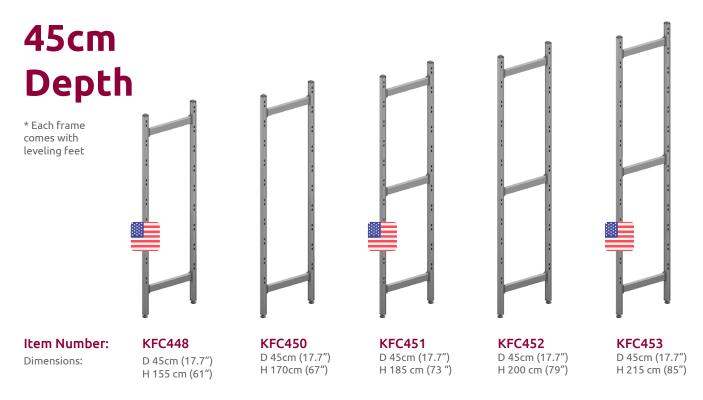


^{*} Additional heights are available on special order request

FRAME DEPTHS (D)

SELECT THE DESIRED DEPTH AND HEIGHT

A depth of 60 cm and a depth of 45 cm. Each of the depths provides 5 heights





Each frame is provided in a flat package: Frame height + 2cm

5cm 14cm

MaxSalus

STEP BY STEP

SHELF PLACEMENT OPTIONS

Examples of possible shelf configurations with different heights (The red number above each column represents the amount of shelves)

MaxSalus 155 cm (61")

Fits rooms with ceiling higher than > 170cm | 67"

	3		4		. !	5	. 9	•		7
				9½"	24.5	9½"	9.5 9.5	33/4"		
	54.5	21½"	39.5	15½"	24.5	9½"	9.5	33/4"	167	155
					24.5	91/2"	9.5	33/4"	167 cm (66")	155 cm (61")
	54.5	21½"	39.5	151/2"	-	I	9.5	33/4"		ڙ
					24.5	9½"	9.5	33/4"		
2	26.5	10"								

MaxSalus 170cm | 67"

Fits rooms with ceiling higher than > 195 cm (77")

3		4		. !	5	_ 1	0		7
		39.5	15½"	24.5	9½"	9.5	33/4"		
54.5	21½"			24.5	9½"	9.5	33/4"		
		39.5	15½"	24.5	9½"	9.5	33/4"	167 cm	170 cm (67")
69.5	271/4"	39.5	15½"	39.5	15½"	9.5	33/4"	cm (66")	(67")
26.5	10"					9.5	374		

MaxSalus 200cm | 79"

Fits rooms with ceiling higher than > 225 cm (89")

. 3	3	4	4	. !	5	. (5	12				
		39.5	15½"	24.5	9½"	24.5	9½"	9.5 3 ³ / ₄ "				
69.5	271/4"		1	39.5	15½"	24.5	9½"	9.5 33/4"				
		54.5	21½"	39.5	151/2"	24.5	9½"	9.5 3¾" 9.5 3¾" 9.5 3¾"	<u> </u>	2		
84.5	331/4"					33.3	1372	24.5	9½"	9.5 33/4"	197 cm (78")	200 cm (79")
		54.5 21½'		39.5	15½"	39.5	15½"	9.5 3 ³ / ₄ " 9.5 3 ³ / ₄ " 9.5 3 ³ / ₄ "	Ü	ŭ		
26.5	10"											

MaxSalus 185cm | 73"

Fits rooms with ceiling higher than > 210 cm (83")

	3		4	. !	5		5	11		_					
	1	39.5	15½"	24.5	9½"	24.5	91/2"	9.5 3¾"							
69.5	271/4"			24.5	9½"	24.5	91/2"	9.5 33/4"							
		39.5	15½"	39.5	15½"	24.5	91/2"	9.5 3 ³ / ₄ "	182 cn	185 c					
69.5	271/4"	54.5	54.5	54.5	54.5	54.5	54.5	21½"	39.5	15½"	24.5	91/2"	9.5 3 ³ / ₄ " 9.5 3 ³ / ₄ " 9.5 3 ³ / ₄ "	182 cm (71½")	185 cm (73")
26.5	10"			39.3	1372	24.5	9½"	9.5 33/4"							
26.5	10														

MaxSalus 215cm | 85"

Fits rooms with ceiling higher than > 240 cm (95")

	3		4	. !	5	. (5		7	1	3		7							
					Ī		24411			9.5	33/4"									
		F4.5	241/1	39.5	15½"	24.5	9½"	24.5	91/2"	9.5	33/4"									
84.5	331/4"	54.5	21½"			24.5	91/2"	24.5	91/2"	9.5	33/4"									
84.5	3374					24.5	972	24.5	9 72	9.5	33/4"									
				39.5	15½"	24.5	91/2"	24.5	91/2"	9.5	33/4"									
		54.5	211/2"			24.3	372	24.3	372	9.5	33/4"									
		34.3	2 1 72					24.5	91/2"	9.5	33/4"									
				39.5	15½"	39.5	15½"	24.3	372	9.5	33/4"	212 (215							
84.5	331/4"														24.5	91/2"	9.5	33/4"	212 cm (83½")	cm (85")
04.5	3374	54.5	211/2"					24.5	372	9.5	33/4"	31/2")	35")							
		34.3	2172	39.5	15½"	39.5	151/2"	24.5	91/2"	9.5	33/4"									
								24.5	7/2	9.5	33/4"									
26.5	10"																			

SHELVES LENGTH (L)

STEP BY STEP

STEP 2 - SHELVES

The MaxSalus & TopSalus series available in 2 depths, each depth is available in 5 lengths

45cm (18") Depth






MAXSALUS SHELF

	I .
Item Number	Description
KFS454-AB	MaxSalus Shelf D 45cm (17.7") L 85cm (34")
KFS458-AB	MaxSalus Shelf D 45cm (17.7") L 100cm (39")
KFS462-AB	MaxSalus Shelf D 45cm (17.7") L 115cm (45")
KFS466-AB	MaxSalus Shelf D 45cm (17.7") L 130cm (51")
KFS470-AB	MaxSalus Shelf D 45cm (17.7") L 145cm (57")

TOPSALUS SHELF

	The state of the s
Item Number	Description
KFS454	TopSalus Shelf D 45cm (17.7") L 85cm (34")
KFS458	TopSalus Shelf D 45cm (17.7") L 100cm (39")
KFS462	TopSalus Shelf D 45cm (17.7") L 115cm (45")
KFS466	TopSalus Shelf D 45cm (17.7") L 130cm (51")
KFS470	TopSalus Shelf D 45cm (17.7") L 145cm (57")

60cm (24") Depth






MAXSALUS SHELF

Item Number	Description
KFS604-AB	MaxSalus Shelf D 60cm (24") L 85cm (34")
KFS608-AB	MaxSalus Shelf D 60cm (24") L 100cm (39")
KFS612-AB	MaxSalus Shelf D 60cm (24") L 115cm (45")
KFS616-AB	MaxSalus Shelf D 60cm (24") L 130cm (51")
KFS620-AB	MaxSalus Shelf D 60cm (24") L 145cm (57")

TOPSALUS SHELF

Item Number	Description
KFS604	TopSalus Shelf D 60cm (24") L 85cm (34")
KFS608	TopSalus Shelf D 60cm (24") L 100cm (39")
KFS612	TopSalus Shelf D 60cm (24") L 115cm (45")
KFS616	TopSalus Shelf D 60cm (24") L 130cm (51")
KFS620	TopSalus Shelf D 60cm (24") L 145cm (57")

Each shelf is supplied assembled in a single package, just remove the plastic and install it in the Salus frame



Corner KIT

WITH THE CORNER KIT YOU CAN INCREASE AND OPTIMIZE THE STORAGE CAPACITY

KFA600

TopSalus Corner KIT for 60cm (24") Depth

KFA450

TopSalus Antimicrobial Corner KIT for 45cm (18") Depth

Assembly in three simple steps:



(1) Replace the 2 slots with the corner pieces in the KIT



(2) Connect the right and left connectors into the slots



(3) Connect the shelf directly to the corner supports



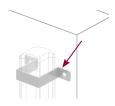




Accessories

A variety of complementary accessories that can help to meet specific needs

WALL MOUNT & FIXATION SOLUTIONS



KFSFP2 Wall Mount Clamp Omega For Frames



KFSAS2 Matching Frames Bracket

FALL BARS

Salus Side Bars



KFG600

Salus Side bar 60cm (24")

KFG450

Salus Side bar 45cm (17.7")



Salus Back Bars

KFGT10

Salus back bar 85cm (34")

Salus back bar 100cm (39")

KFGT14

Salus back bar 115cm (45")

KFGT16

Salus back bar 130cm (51")

Salus back bar 145cm (57")

LABEL SYSTEM AND LABEL STICKERS

To prevent sticking directly on the system and maintain proper hygiene, it is recommended to use the designated labeling tags, for quick and easy labeling replacement



LHPROF-0925

Salus label rail 92.5 cm (36.4")

LBLHLD

Ruby label holder, Horizontal

LBL-HORZCOV

Label cover, Horizontal

LBLHLD-VER

Ruby label holder, Vertical Label cover, Vertical

LBL-VERCOV-N

MORE ACCESSORIES



KFSET2


Adhesive labels with 5 sealing holes (pack of 10)

Each frame comes with 5 spare stickers per frame, and it is recommended to keep them in case it is necessary to change the height of a shelf. If you run out, order the following item

High Density Kit

UP TO 60% MORE STORAGE CAPACITY

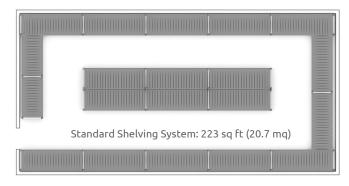
high-density top-rail shelving is characterised by its incredible strength and high load capacity



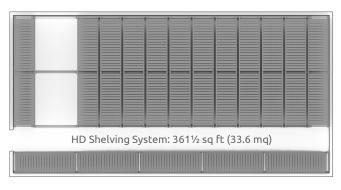
Storage Capacity Comparison

Static Units vs. High Density Units

Room dimensions: $14\frac{3}{4}$ ' x $29\frac{1}{2}$ ' = 436 sq ft | 4,5 x 9 m = 40.5 m2







Furnished storage facility with High density System

MaxSalus SuperCart





with Injected **Antimicrobial** supplement



How to order

SALUS SUPER CART 250KG

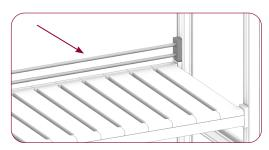
Kit includes 2 single-sided frames **Installed** with 4" wheels, 2 lockable 4" front swivel wheels, 2 non-locking 4" rear swivel wheels, and 4 bumpers. Recommended to be installed with 4 shelves. Height cart 180cm (71"). Load capacity 550 lb (250 kg).

To calculate the length of the cart, add 10cm (4") to the length of the shelf you have chosen to install in the kit

Item Number	Description
TOP-SR185-45	Pair of Salus super cart frames D 45cm (17.7") H 180cm (71") 550 lb (250 kg) & max 4 shalves
TOP-SR185-60	Pair of Salus super cart frames D 60cm (24") H 180cm (71") 550 lb (250 kg) & max 4 shalves



IT IS RECOMMENDED TO ADD BACK FALL BARS TO PREVENT THE **EQUIPMENT FROM FALLING WHILE THE CART IS BEING MOVED**



Item Number	Description
KFGT10	Salus length bar 85cm (34")
KFGT12	Salus length bar 100cm (39")
KFGT14	Salus length bar 115cm (45")
KFGT16	Salus length bar 130cm (51")
KFGT18	Salus length bar 145cm (57")

EXAMPLE OF AN ORDER TABLE FOR A SUPER CART:



ORDER BASED ON THE IMAGE:

Item Number	Qty	Description
TOP-SR185-45	1	Pair of Salus super cart frames D 45cm (17.7") H 180cm (71") 550 lb (250 kg) & max 4 shalves
KFS462-AB	4	MaxSalus Shelf D 45cm (17.7") L 115cm (45")
KFGT14	4	Salus length bar 115cm (45")





CONTACT US FOR MORE DETAILS

+1 888-276-4750

info@pegasusmedical.net | www.pegasusmedical.net